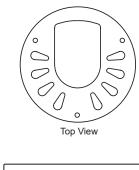
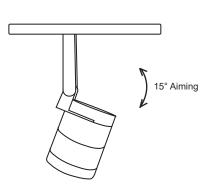
LED 8W

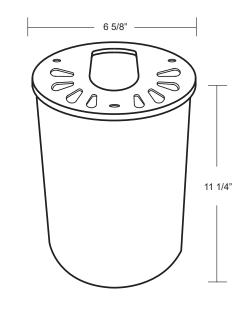
Specification-grade well light, wet-location luminaire for uplighting applications.

- Cast aluminum. Seven standard TGIC powder coat finishes and two bronze finishes.
- · Remote transformer required.
- · GY 6.35 bi pin porcelain socket.
- · IP 68 rated.
- 15 degrees of aiming adjustment.
- · Machined aluminum lamp holder.
- · Tempered glass lens.
- · Holds 3 lens accessories.
- · Suitable for drive-over installations.
- 6 feet of 16/2 low voltage cable supplied.
- · Warranty: 25 Years.





MR16 Internal Fixture





Specifications:

MODEL: IN-10

MATERIAL: Cast Aluminum

VOLTAGE: 12V

WATTAGE: 35 Watt

SOCKET: GY-6.35 Bi-pin porcelain socket rated 600V,

250°C 18 ga, Teflon® coated leads.

LAMPING: MR16 Halogen,

35W Maximum (order separately) 8W LED (order separately)

Ordering Logic:

MODEL METAL FIXTURE REGRESS FINISH

IN - 10 A - Aluminum 1 - 1 3/4" BK- Black BKT - Black Texture 2 - 3" (standard) BZ - Bronze BZT- Bronze Texture

WT - White SL - Silver

BG - Beige AC - Aged Copper NT - Natural DB - Dark Bronze

ORDERING EXAMPLE: IN - 10 - A - 1 - BK

Excelsior Lighting, Inc.

PROJECT

TYPE